N67 ENT 181KW

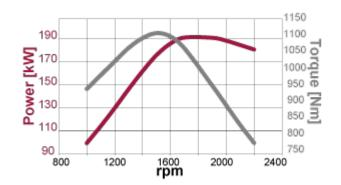
181 KW(246 HP) @ 2200 RPM 1120 NM(114 KGM) @ 1500 RPM **STAGE IIIB / TIER 4A**

NEF SERIES

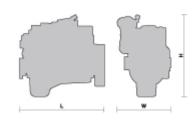
SPECIFICATIONS	
Thermodynamic Cycle	Diesel 4 stroke
Air Handling	TAA
Arrangement	6L
Bore x Stroke (mm)	104 X 132
Total Displacement (I)	6.7
Valves per cylinder (n°)	4
Cooling System	liquid
Direction of Rotation (viewed facing	CCW
flywheel)	
Compression ratio	17:1
Injection System	ECR

PERFORMANCE	
Rated power [*] (kW (HP) @ rpm)	181 (246) @ 2200
Peak power (kW (HP) @ rpm)	191 (260) @ 1800
Peak torque (Nm (kgm) @ rpm)	1120 (114) @ 1500
High idle speed (rpm)	2375
Low idle speed (rpm)	± 850
DEF[**]/AdBlue consumption at peak torque and rated power (% of fuel cons.)	-
Minimum starting temperature without auxiliaries (°C)	-15 °
Oil and oil filter maintenance interval for replacement [***] (hours)	600

STANDARD CONFIGURATION	
Flywheel housing (type)	SAE 3 - cast iron
Flywheel size (inch)	11" ½
Intake manifold location	high / left side / vertical from top
Exhaust manifold location	high / right side / front
Turbocharger	fixed geometry with waste gate valve
Turbocharger location	high / back / right side
Fan transmission ratio	1.4:1
Distance between fan - crankshaft centers (mm)	X = 0 Y = 296
Fuel filter (n°)	single cartridge - left side
Fuel prefilter	-
Fuel Pump	-
Oil filter (n°) Oil sump	single cartridge - right side suspended sheet steel / front sump, 35° angularity limits continuous in all directions
Oil vapours blow-by circuit	flywheel housing, Mann & Hummel valve
Oil heat exchanger	integrated into the block
Oil filler	on valve cover
Starter	24V - 4kW
Alternator	24V - 70A with W contact
7 interred	
Engine stop device	incorporated in the pump



WEIGHT AND DIMENSIONS



Dry Weight (standard configuration without: oil, cooling, starter, clutch, Compressor A/C, alternator) = Kg 520

I = 1062W= 681 H = 1018 mm

NOT INCLUDED IN STANDARD CONFIGURATION		
Power Take Off (PTO)	-	
PTO - transmission ratio	1.03:1	
PTO - maximum available torque	SAE A 100Nm (9 teeth) - 150Nm (11 teeth) SAE B 240Nm (13 teeth)	
Battery - minimum capacity recommended *] (Ah)	130Ah (24V)	
Battery - minimum cold cranking capacity recommended [*] (A)	500A (24V)	

[*] Power at flywheel according to 97/68 EC (without fan), after 50 hours running, 3% tolerance.

[**] DEF: Diesel Exhaust Fluid.

[***] Oil type: Approved engine oil specification: 15W-40 ACEA E7 / API CI-4 or 10W-30 ACEA E7 / API CI-4.

Legend

Arrangement	Air Handling	Turbocharger
L (in line)	TAA (Turbocharged with	WG (Wastegate)
	aftercooler)	VGT (Variable Geometry
	TC (Turbocharged)	Turbocharger)
	NA (Naturally Aspirated)	TST (Twin Stage Turbocharge)

Injection System M (Mechanical): ECR (Electronic Common Rail) EUI (Electronic Unit Injector)

Emission Standard EEV (Enhanced Environmentally friendly Vehicle)

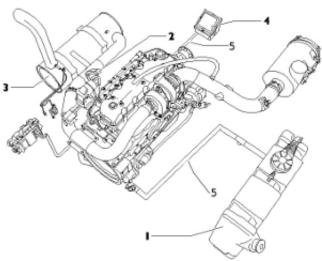
Exhaust System EGR (Exhaust Gas Recirculation) SCR (Selective Catalytic Reduction)

FOR INFORMATION ON THE AVAILABLE RATINGS NOT LISTED IN THIS DOCUMENT PLEASE CONTACT THE FPT INDUSTRIAL SALES NETWORK OR VISIT OUR SITE WWW.FPTINDUSTRIAL.COM





AFTER TREATMENT SYSTEM



SCR (Selective Catalytic Reduction) system Main components

- AdBlue/DEF* Tank: available options 43 and 61 liters
 Dosing Module
 SCR muffler: available options Vertical and Horizontal configuration
 4) Supply Module
 5) AdBlue/DEF* pipes

*DEF: Diesel Exhaust Fluid

